

# GA700

AC Drives for Industrial Applications



# Limitless Possibilities

Incredibly reliable, easy to use, and powerful!

At Yaskawa, we know your time is valuable. That's why we've designed this variable speed drive to meet all your needs. Offering world class Yaskawa quality, along with intuitive interaction and high flexibility, our new GA700 is meant to easily handle nearly any application.

Discover the limitless possibilities of GA700!



With a flexible motor control, powerful and extendable functionality, and a broad power range up to 355 kW, the GA700 is the drive of choice for almost any task, ranging from simple transportation, presses and others up to complex systems with network connected drives or the demand for higher levels of safety.

Equally impressive to its robust, powerful and flexible design are innovative features like the tuning-less vector control, the haptic keypad with guided configuration and DriveWizard Mobile, the app for smart phones and tablets.

Combine all this with modern safety features and a variety of environmental solutions, and you will need to look no further than GA700 for all your variable speed needs.

# Our Commitment to You

Flexibility, ease of use and a sustainable design for the best value proposition in your application

 Supports all major networks with a new cost effective network integration feature

**Effortless network integration** 

 Maintain network communications even during loss of main input power

### One for all

 Precise and tuning-less motor control with one drive controlling any induction, permanent magnet or synchronous reluctance motor

### Quick & easy set-up

 Reduce set-up time with an intuitive keypad, navigation and start-up wizards

# **Powerful configuration tools**

- DriveWizard® and DriveWorksEZ® are PC tools for drive management and logic programming
- DriveWizard® for drive management, start-up and failure analysis
- DriveWorksEZ® for extending functionality by logic programming

# Convenient set-up and monitoring

- Safe programming without main power connected
- Cloud-connected DriveWizard® Mobile app for drive management on smartphones and tablets.

# Integrated functional safety

 Increased safety and reliability with STO SIL3 functional safety

# Meets global standards

- Local/global standards
- RoHS compliant

# Flexible package design

Designed with flexibility to simplify installation and cabinet design








200 V class: 0.55 - 110 kW 400 V class: 0.55 - 355 kW

# Effortless network integration

GA700 drives support all the major industrial communications and connection topologies (ring, star, line, etc.) to adapt to various factory automation networks. Reduce wiring when connecting to an upper level controller or PLC through available built-in protocols and/or dedicated communication options.



# Network integration benefits/features:

### Easy integration into your network

- Supports all major networks and topologies
- Network compliance tested
- Network up to 5 drives with a single communication card

# Cost savings with built-in protocols

- RS-485 MEMOBUS/Modbus protocol
- 115.2 kbit/s communication speeds

# Keep control during main power loss

- Embedded +24 VDC input control power standard
- Programming and monitoring without main power

### **Cost effective integration**

Up to five GA700 drives can be accessed through only one fieldbus option card, thus providing a cost effective solution with reduced wiring effort.

# Embedded +24 VDC input

When supplying the GA700 through the built in 24 VDC control power input, network communications can be maintained even during main power loss, thus allowing continuous monitoring and faster start up on power recovery.






















# One for all



The GA700 precisely controls induction motors, permanent magnet motors and synchronous reluctance motors providing versatility to run a variety of applications with just one drive. The times of complex motor set-up are over. With the new EZ vector mode, the GA700 can run all of these motor types without comprehensive tuning.



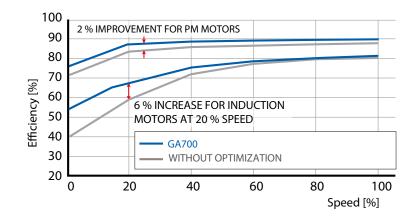
# Motor control benefits and features:

### Flexible motor control

- Tuning-less with EZ vector
- Open/closed loop speed or torque control
- Induction/permanent magnet motors
- 590 Hz max. output frequency
- Zero speed control without encoder
- Synchronous reluctance motor control
- Motor speed control range in closed loop mode of 1:1500

# **Energy savings**

Automatic energy efficiency optimization function



# **Maximum efficiency**

By introducing motor speed control as a replacement of gears, valves or dampers the GA700 unlocks great energy saving potential in various applications. In addition, the GA700 automatically optimizes the motor efficiency for any speed and load condition and minimizes overall losses.

GA700 lowers energy cost by running your application at maximum efficiency.

# Quick & easy set-up

The GA700 provides a user programming experience with an intuitively-designed keypad and tactile user interface. Self-guiding navigation menus and start-up wizards make the programming and set-up faster and easier than ever. With DriveWizard Mobile the GA700 can easily be managed and controlled from your smartphone or tablet.

# **Mobile Device Connectivity**

Mobile device connectivity is achieved through using the built-in USB port or wireless communication with the Bluetooth® LCD keypad option.











LO/RE

RESET



# Micro SD storage

Micro SD for data logging storage

# Real-time clock

Real-time clock for time stamp of fault information (battery compartment in back)

# Optional LCD keypad with Bluetooth®

Wireless communication capability between the mobile device and drive

# Keypad benefits and features:

### Reduce set-up time

- Start-up wizard
- Favorite parameter/monitor function
- Copy function integrated into the keypad
- Parameter set is backward compatible with previous generation drive products
- Fast navigation
- Parameter description

### **Drive parameter management**

- Storage of up to 4 drive parameter sets
- Data logging with real time stamp e.g. for fault analysis, load profile analysis etc. (up to 32 GB on a Micro SD card)
- Fault logging with real time stamp for better analysis
- Multiple parameter storage
- Automatic parameter back-up

# Easy to use

- LCD keypad with Bluetooth® option
- Display contrast control
- Real-time clock with time stamp
- Tactile feel buttons
- Remote mounting of keypad using standard RJ45 extension cable

# Advanced keypad navigation

Saves the current

inactivity. After an incident, settings can

seconds.

parameter settings

after a period of user

be retrieved from the

keypad in a couple of

Faster scrolling and function keys offer faster navigation and short-cuts reducing programming time

### Start-up wizard

Reduce basic set-up time to minutes using the start-up wizard without any drive parameter knowledge



# Powerful configuration tools

DriveWizard® is an offline/online parameter and drive configuration tool. The easy and intuitive tool is used for set-up, maintenance and troubleshooting offering parameter editing, storing and file comparison as well as online trending using the highly functional oscilloscope feature.





### Easy commissioning without power

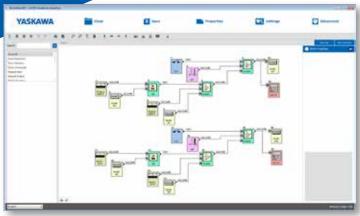
GA700 can be programmed without any power supply connected. Simply plug into a USB port of your PC, start programming and enjoy the ease of commissioning.



# Customizable



The GA700 further enhances the programming experience with DriveWorksEZ®. DriveWorksEZ® offers an icon-based, drag-and-drop graphical environment to add programmable functions that can tailor the drive to meet various machine and application requirements without the cost of external controllers, such as PLCs or additional controller hardware options.







### **Easy programming**

DriveWorksEZ® is the intuitive graphical programming environment for the GA700. Create customized functions for your application in shortest time by drag and drop function blocks. The online diagnosis tool supports testing.

# Application toolbox benefits and features:

# Drive management with DriveWizard®

- Parameter management
- Online manual
- Report generation and export data
- 6 channel scope function
- · Real-time monitoring
- Access through USB, EtherNet/IP, Modbus TCP/IP, or PROFINET
- Automatic parameter conversion from previous series drives

# Customizable with DriveWorksEZ®

- Icon-based graphics
- Drag and drop graphical interface
- Select from 300+ function blocks
- Access to I/Os, network interfaces, drive parameters and monitors
- Logic/math functions
- Timers/counters
- Subroutine creation
- Up to 200 connections



# Convenient set-up and monitoring

Using DriveWizard Mobile the GA700 can be set up, controlled and monitored from your smartphone or tablet easily and intuitively. Connected with the YASKAWA Drive Cloud, DriveWizard Mobile provides quick access to latest product manuals and your drive data, anywhere and anytime.

### DriveWizard® Mobile app

DriveWizard® Mobile turns your smartphone or tablet into a control center for your GA700 drives. It allows parameter setup and drive control but also back up your drive data locally on your smart device or in the YASKAWA Drive Cloud. With DriveWizard® Mobile all your information for parameter setup and troubleshooting of your GA700 drives are in your pocket when you need them.

Scanning the drive QR code can provide easy access to drive information and status with the DriveWizard Mobile application software.





### **YASKAWA Drive Cloud service**

With the YASKAWA Drive Cloud, we provide free drive registration access to latest product information and online storage for parameter and application backup data. YASKAWA Drive Cloud is the easy and safe way to keep a record of your drive data and to have them available whenever you need them.



# Convenient setup and monitoring:

# **DriveWizard® Mobile app**

- Quick and easy drive management apps for smart devices
- Easy USB OTG cable or Bluetooth® connection
- Drive registration via cloud by scanning QR code
- Paperless and easy access to latest online manual and troubleshooting
- Archive and retrieve parameter settings with comments on your smart device
- Carefree data recovery: Parameter back-up/retrieval anytime via cloud service for registered drives

# **YASKAWA Drive Cloud service**

- Online manual
- Complimentary storage for parameter backup and application records
- Convenient drive data storage accessible anywhere
- Direct access to your personal GA700 data package



Search for







# Flexible and reliable

No matter if you put the drive in a control cabinet or at a wall, in clean or harsh environment, the flexible package design of the GA700 allows a reliable operation under various environmental conditions.



### **Coated board protection**

Coated PCBs as standard protect the electronics from dust or humidity and ensure reliable operation even in a harsh environment (IEC 60721-3-3, 3C2, 3S2).



### **Minimum footprint**

The small footprint of the GA700 provides best usage of available panel space. Optimized heat management results in an up to 50% smaller footprint compared to previous drives.









# Enhanced product benefits and features:

### Easy to install and maintain

- IP20 standard
- NEMA Type 1 kit optional
- NEMA Type 12/IP55 protected heatsink
- Coated boards
- Side-by-side mounting
- Built-in braking transistor (up to 90 kW)

### **Reduce harmonics and emissions**

- Built-in EMC filter, possible to disable
- Built-in DC reactor (22 kW (HD) and above)

# Side-by-side mounting

The GA700 can be mounted side-by-side with bottom entry wiring to reduce cabinet size.





# **Horizontal mounting**

The GA700 can be mounted horizontally up to 90 kW (ND).









# Integrated Functional Safety

With the built-in dual channel STO (safe torque off) circuit and EDM signal (electronic device monitor) the GA700 provides the right tools for an easy integration of emergency stop functions into machines, even when higher levels of safety are required.



# Functional safety benefits and features:

# Risk reduction made easy

- STO with SIL3/PLe according to IEC 61800-5-2/IEC 61508/ISO 13849
- EDM monitor
- Lower number of parts reduces installation effort while increasing reliability
- TÜV Süd certified



### **Embedded functional safety**

The built-in STO replaces mechanical emergency relays. The electronic sequencing improves reliability and cost compared to mechanical components.

# Specifications

Operating environment							
Ambient temperature	-10 to +50 °C (IP20), -10 to +40 °C (NEMA 1), up to +60 °C with derating						
Storage temperature	-20 to +70 °C						
Humidity	95 % RH or less (non-condensing)						
Altitude	Up to 1000 m without derating, up to 4000 m with derating.						
Vibration/Shock	10 to 20 Hz: 9.8 m/s <sup>2</sup> 20 to 55 Hz: 5.9 m/s <sup>2</sup> (2004 to 2211; 4002 to 4168) 2 m/s <sup>2</sup> (2257 to 2415; 4208 to 4675), according to EN60068-2-6						
Protection design	IP20 standard, NEMA Type 1-Kit (optional), IP55/NEMA Type 12 external heatsink (factory option)						
Mounting	Upright / Side-by-side (2004 to 2082; 4002 to 4044), Horizontal (2004 to 2257; 4002 to 4140)						
Environmental conditions	IEC 60721-3-3, Class 3CS (chemical gases), Class 3S2 (solid particles)						
Conformity / Standards							
Standards	CE, UL, cUL, EAC, RoHS						
Functional safety	Safe Torque Off (STO) according to IEC 61800-5-2, tested according IEC/EN61508 (SIL3) and ISO/EN13849-1 (PI e, Cat. 3); TÜV Süd certified						
Power ratings							
Overload capacity	150 %/1 min. (HD, heavy duty) or 110 %/1 min. (ND, normal duty)						
Rated voltage	200 to 240 VAC, -15 to +10 %, 50/60 Hz +/-5 % 380 to 480 VAC, -15 to +10 %, 50/60 Hz +/-5 %						
Capacity range (ND)	200 V class: 0.55 to 110 kW 400 V class: 0.55 to 355 kW						
Output frequency	0 to 590 Hz						
Carrier frequency	8 kHz (HD) or 2 kHz (ND); max. 15 kHz						
DC link choke	built-in (2110 to 2415; 4060 to 4675)						
Braking transistors	built-in (2004 to 2313; 4002 to 4168)						
Control / Programming							
Control inputs	8 digital (sink/source), 3 analog (current/voltage), 1 pulse (HTL, max. 32 kHz), 24 VDC power supply for control cards						
Control outputs	4 digital, 2 analog (current/voltage), 1 pulse (HTL, max 32 kHz), 24 VDC for external sensors available (max. 150 mA)						
Virtual input/output	For connection of I/O functions without physical wiring  Multiple assignment of I/O functions for easier wiring						
Programming interface	Mini-USB on the front cover; digital operator with Bluetooth® (optional)						
Operator	LCD with copy function for several parameter sets, real time clock, data logging, Bluetooth® (optional)						



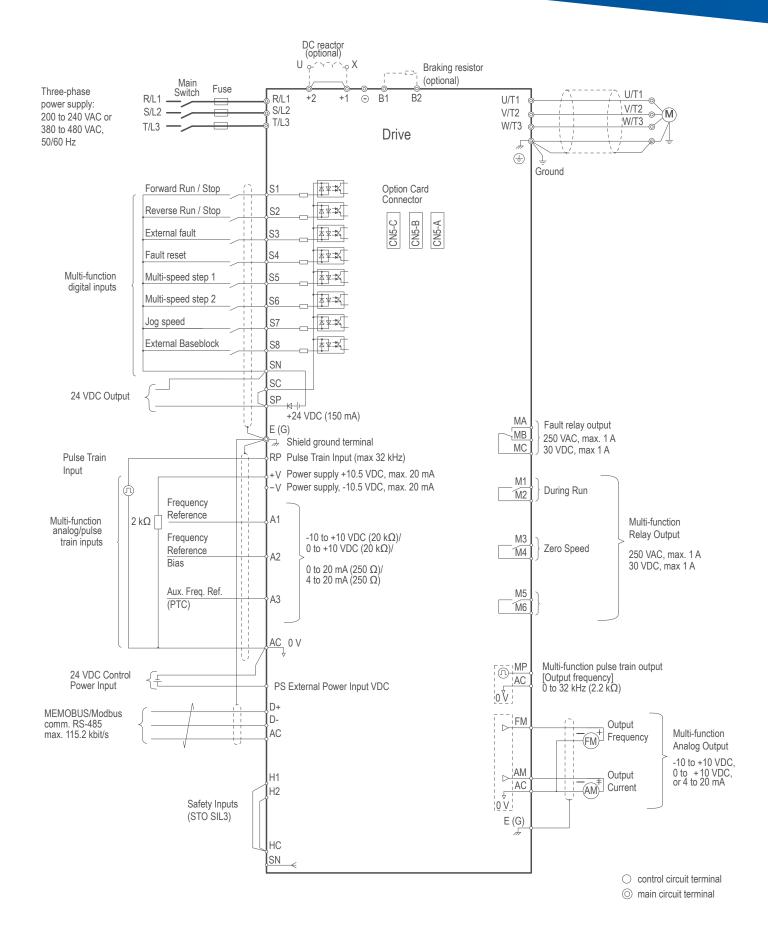


# Specification overview

Motor Control					
Motor types	Induction Motor (IM), Permanent Magnet Motor (IPM/SPM), Synchronous Rel	uctance Motor (SynRM)			
Control methods	V/f and Vector control with/without encoder, EZVector				
Speed control	With and without speed encoder				
Zero speed	With and without speed encoder				
Motor parameter tuning	Automatic, rotating/static				
Further Functions					
ntegrated PID controller w	ith sleep function				
Automatic balance of load	level between two motors that operate the same load (droop control)				
Automatic main power loss	s ride through				
Speed Search function for	smooth start of coasting motors				
3raking with over-magneti:	zation for fast stop without braking resistors				
Energy-saving function					
Automatic restart after failu	ure				
Overvoltage suppression					
Protection / Monitoring					
Protective functions	Stall prevention, overload prevention, overtemperature prevention- and f	urther protective			
Protective functions	functions for the motor, the application and the inverter drive				
Self-monitoring	Monitoring of main components (fans, IGBTs, capacitors, charging circuit	it) with lifetime			
	monitoring				
Options		Model code			
	CANopen	SI-S3			
	CC-Link	SI-C3			
	DeviceNet	SI-N3			
	EtherCAT	SI-ES3			
	Ethernet/IP / Dual-Port	SI-EN3 / SI-EN3/D			
Communication	MECHATROLINK-II	SI-T3			
	MECHATROLINK-III	SI-ET3			
	Modbus/TCP / Dual-Port	SI-EM3 / SI-EM3/D			
	POWERLINK	SI-EL3			
	PROFIBUS-DP	SI-P3			
	PROFINET	SI-EP3			
	Incremental Encoder (Line Driver)	PG-X3			
Motor feedback	Complimentary Encoder (HTL, Open-Collector)	PG-B3			
	Resolver Interface for TS2640N321E64	PG-RT3			
	Analog Input: 3-channel, -/+10 V (13-bit signed) / (0) 4 to 20 mA (12-bit)	AI-A3			
	Analog Output: 2-channel, -/+10 V (11-bit signed)	AO-A3			
Input/Output	Digital Input: 16 Digital inputs, +24 V, at 8 mA each, sink or source, multi-function or frequency reference (16-bit binary or BCD)	DI-A3			
	Digital Output: 6 photocoupler (48 V, 50 mA), 2 relay contacts (250 VAC/30 VDC, 1 A max.)	DO-A3			
Other options	Bluetooth® keypad, Attachment for external heatsink, External EMC filter, Shie	eld clamp kit, AC choke			

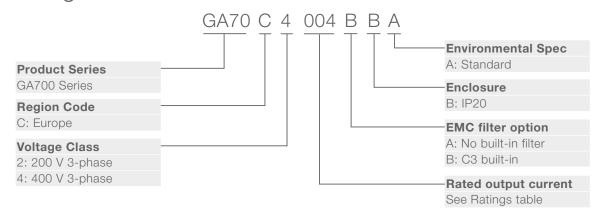
Harmonics filter, Output chokes, Braking resistors, Braking chopper

# Connection diagram



# Technical data

# Catalog code



# Ratings 200 - 240 VAC, 3-phase

Catalog code GA70C□□□□BA	Max applicable motor power	Rated output current	Dimension	Dimensions [mm]			
	HD / ND [kW]	HD / ND [A]	Height	Width	Depth	[kg]	
2004	0.55 / 0.75	3.2 / 3.5			176		
2006	0.75 / 1.1	5.0 / 6.0				0.5	
2010	1.5 / 2.2	8.0 / 9.6				3.5	
2012	2.2 / 3.0	11 / 12.2	260	140			
2021	4.0 / 5.5	17.5 / 21				3.9	
2030	5.5 / 7.5	25 / 30				4.2	
2042	7.5 / 11	33 / 42				4.2	
2056	11 / 15	47 / 56	300	180	202	6.0	
2070	15 / 18.5	60 / 70	350	220	227	8.5	
2082	18.5 / 22	75 / 82	350			9.0	
2110	22 / 30	88 / 110	400	240	000	20	
2138	30 / 37	115 / 138	450	255	280	35	
2169	37 / 45	145 / 169	F 4 0	264	335	40	
2211	45 / 55	180 / 211	543			40	
2257	55 / 75	215 / 257	700	312	420	00	
2313	75 / 90	283 / 313	700			80	
2360	90 / 110	346 / 360	200	4.40	470	100	
2415	110 / -	415 / -	800	440	472	120	





Ratings 380 - 480 VAC, 3-phase

	≤ 380 to 460 VAC		> 460 VAC		Dimensions [mm]			
Catalog code GA70C□□□□BA	Max applica- ble motor	Rated output current	Max applica- ble motor	Rated output current	н	w	D	Weight [kg]
	HD / ND [kW]	HD / ND [A]	HD / ND [kW]	HD / ND [A]				
4002	0.55 / 0.75	1.8 / 2.1	0.55 / 0.75	1.6 / 2.1			176	3.5
4004	0.75 / 1.5	3.4 / 4.1	0.75 / 1.5	2.1 / 3				
4005	1.5 / 2.2	4.8 / 5.4	1.5 / 2.2	3.4 / 4.8				
4007	2.2 / 3.0	5.5 / 7.1	2.2 / 3.0	4.8 / 6.9	260	140	211	
4009	3.0 / 3.7	7.2 / 8.9	3.0 / 3.7	6.9 / 7.6	260			3.9
4012	3.7 / 5.5	9.2 / 11.9	3.7 / 5.5	7.6 / 11				
4018	5.5 / 7.5	14.8 / 17.5	5.5 / 7.5	11 / 14				4.2
4023	7.5 / 11	18 / 23.4	7.5 / 11	14 / 21				
4031	11 / 15	24 / 31	11 / 15	21 / 27	200	180	202	6.0
4038	15 / 18.5	31 / 38	15 / 18.5	27 / 34	300			
4044	18.5 / 22	39 / 44	18.5 / 22	34 / 40	250	220	227	7.5
4060	22 / 30	45 / 59.6	22 / 30	40 / 52	350		246	13
4075	30 / 37	60 / 74.9	30 / 37	52 / 65	400	240		16
4089	37 / 45	75 / 89.2	37 / 45	65 / 77	450	255	280	35
4103	45 / 55	91 / 103	45 / 55	77 / 96	450			
4140	55 / 75	112 / 140	55 / 75	96 / 124	542	264 264	335	40
4168	75 / 90	150 / 168	75 / 90	124 / 156	545			
4208	90 / 110	180 / 208	90 / 110	156 / 180	700	0 312	420	80
4250	110 / 132	216 / 250	110 / 150	180 / 240				
4296	132 / 160	260 / 296	150 / 185	240 / 302				
4371	160 / 200	304 / 371	185 / 220	302 / 361	800	440	472	120
4389	200 / 220	371 / 389	220 / 260	361 / 414				
4453	220 / 250	414 / 453	260 / 300	414 / 477	1140	140 510	480	175
4568	250 / 315	453 / 568	300 / 335	477 / 515				
4675	315 / 355	605 / 675	335 / 370	515 / 605				



YASKAWA Europe GmbH

Hauptstr. 185 65760 Eschborn Germany +49 6196 569-500 support@yaskawa.eu.com www.yaskawa.eu.com 09/2022 YEU\_INV\_GA700\_EN\_v7

